



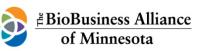
Destination 2025: A Plan for Minnesota's Future

Legislative Energy Commission August 4, 2009

Objectives

- 1. BBAM Background
- 2. BRIEFLY review the Destination 2025 process and outcomes
- 3. Discuss Phase III implemention
- 4. Q&A






For the bibble strice Three Phase Phase

What is the BioBusiness Alliance?

Three Phases of Evolution

- Phase I: Assessment
- Phase II: Vision and Roadmap (Destination 2025)
- Phase III: Implementation (BioBusiness Resource Network)

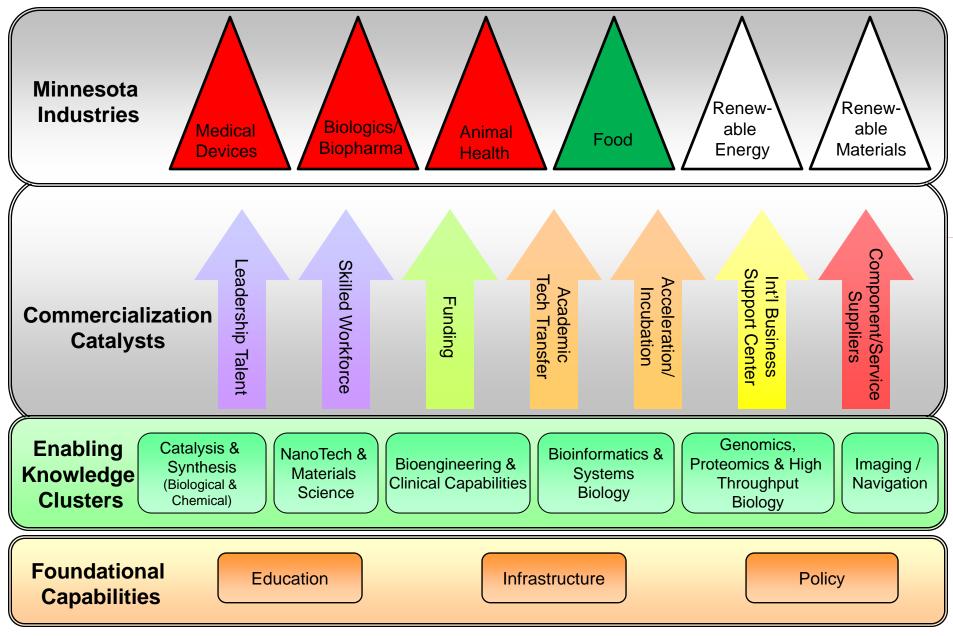


Core Beliefs

- » Entering the "Age of Biology"
- » Convergence is real and is impacting health and energy

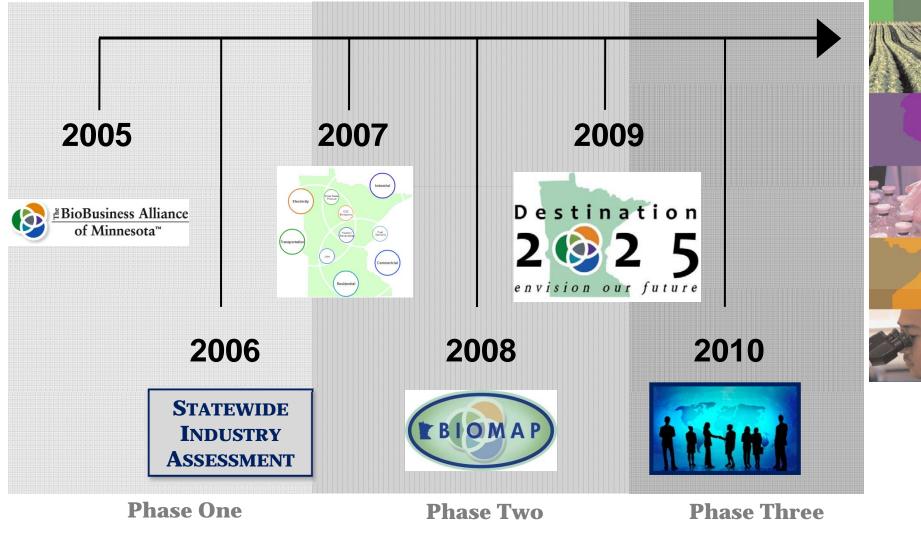


Minnesota Life Science Community






The BioBusiness Alliance of Minnesota

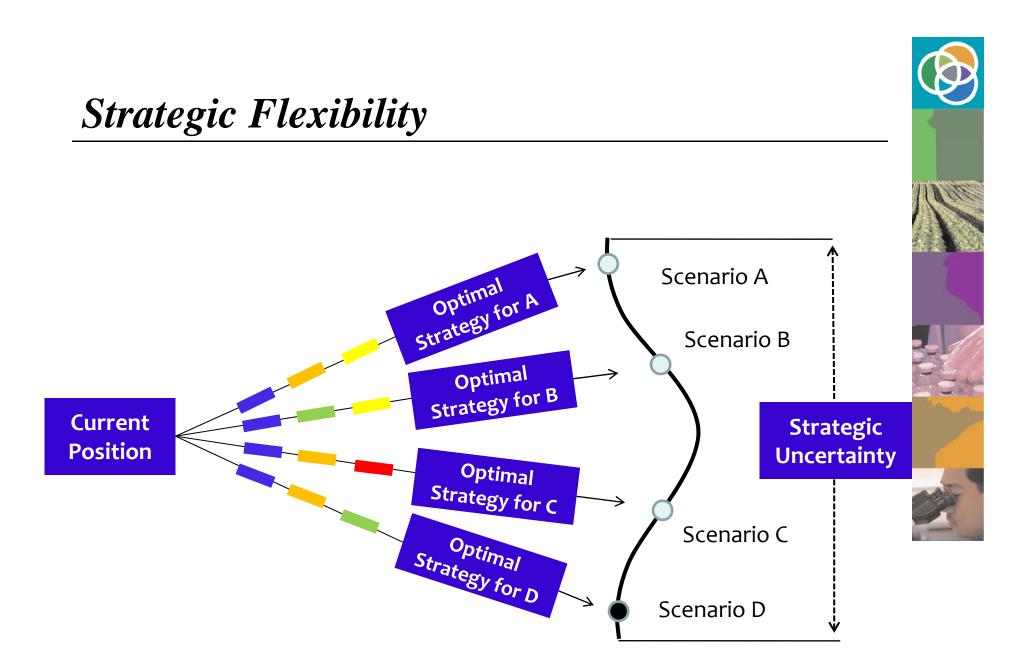


Enriching Minnesota's Future through the Biosciences of Minnesota


- A partnership with Deloitte Consulting LLP
- A twenty year "vision and roadmap" for the lifescience industry in the state of Minnesota that is intended to help ensure our place in the evolving global economy.



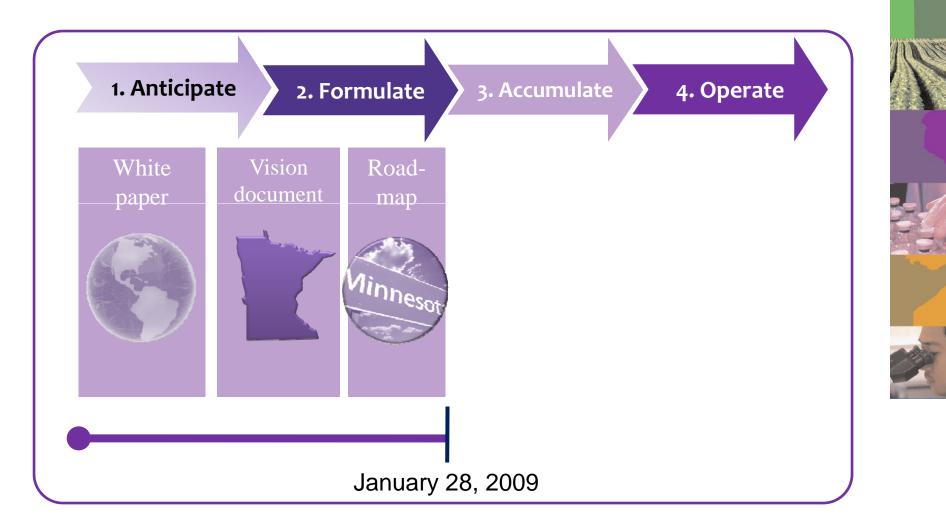


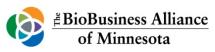


Copyright ${\small ©}$ 2008 Deloitte Development LLC. All rights reserved.



Implementation Is Underway






Minnesota's Bioscience Industries Pharma/ Biologics Medical Animal **Single Market Devices** Health Contingent Medical **Multiple Market Technology** Contingent Cluster ĆORE **Agricultural** and **Renew-Biomass** able Food **Materials** Cluster Renewable Energy *BioBusiness* Alliance of Minnesota

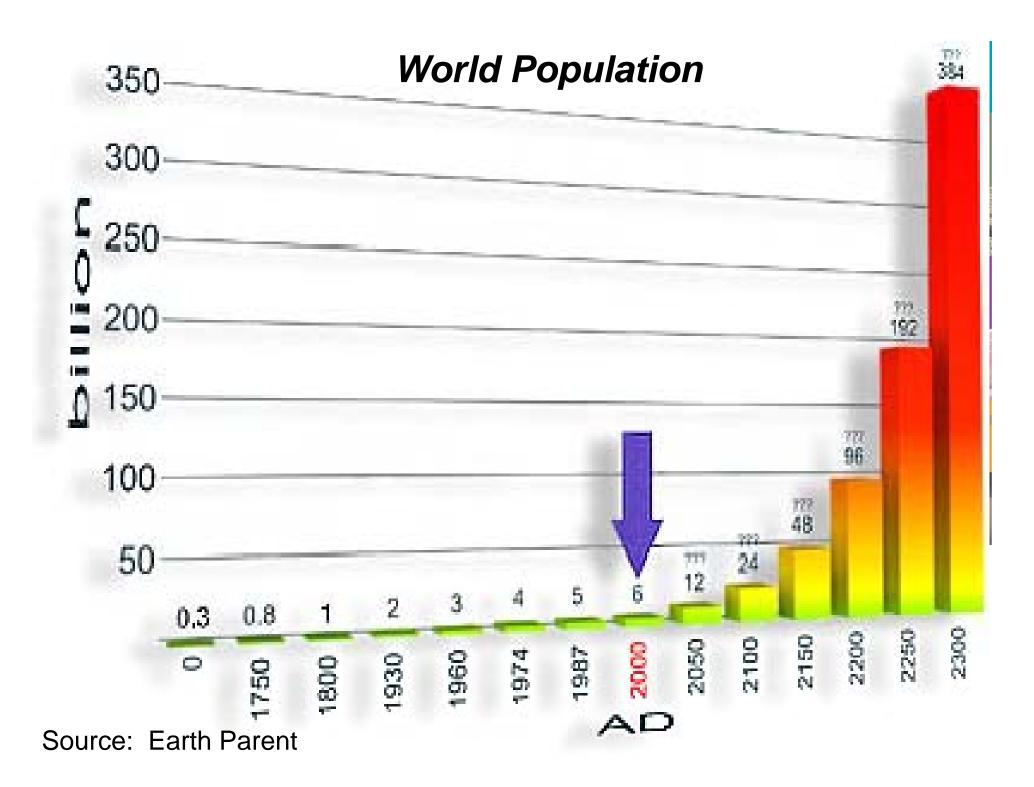
What Did We Find?

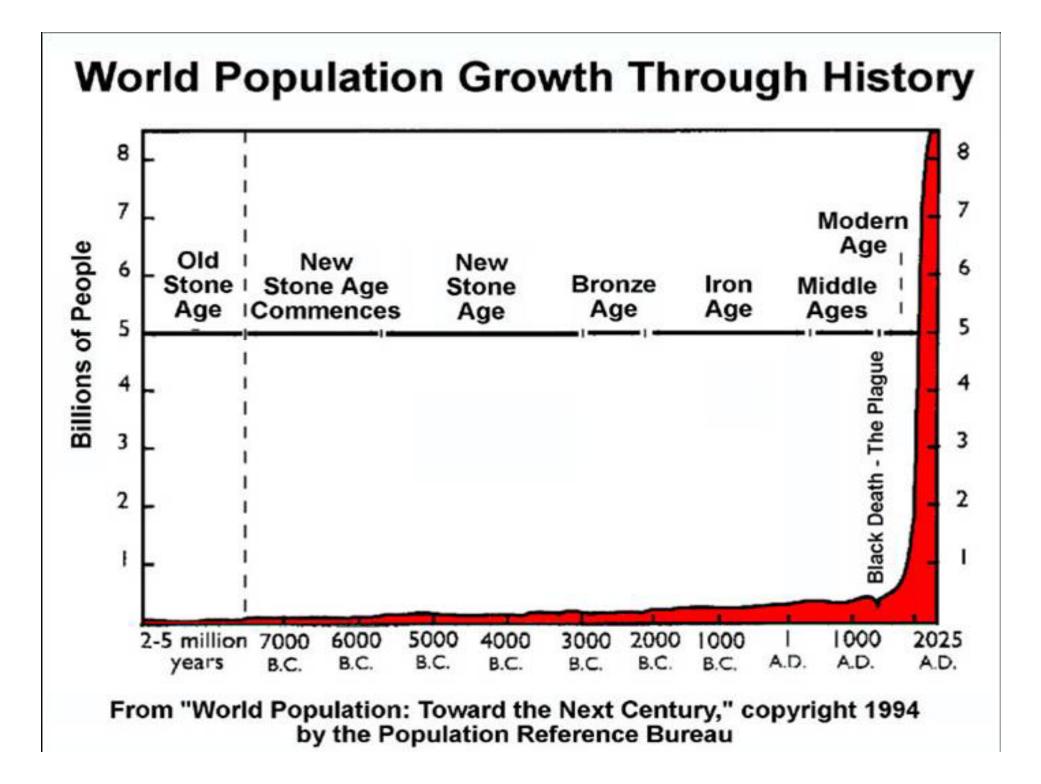
"The greatest shortcoming of the human race is the inability to understand the exponential function"



Dr. Albert Bartlett



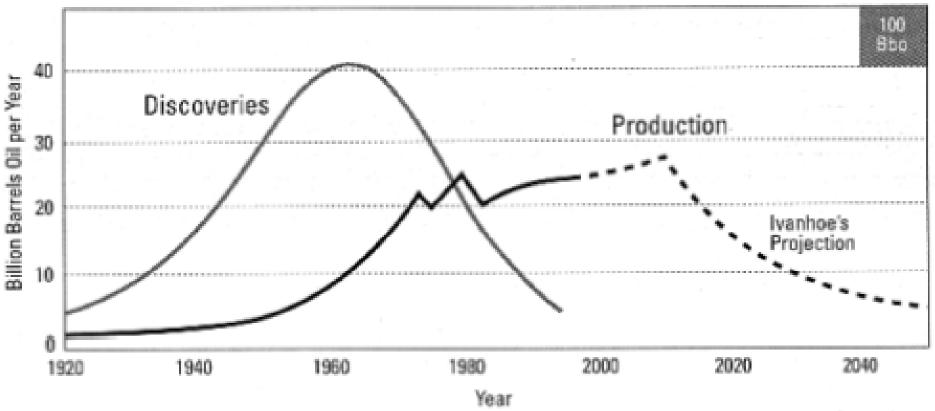




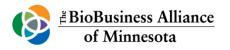


World Oil Supply

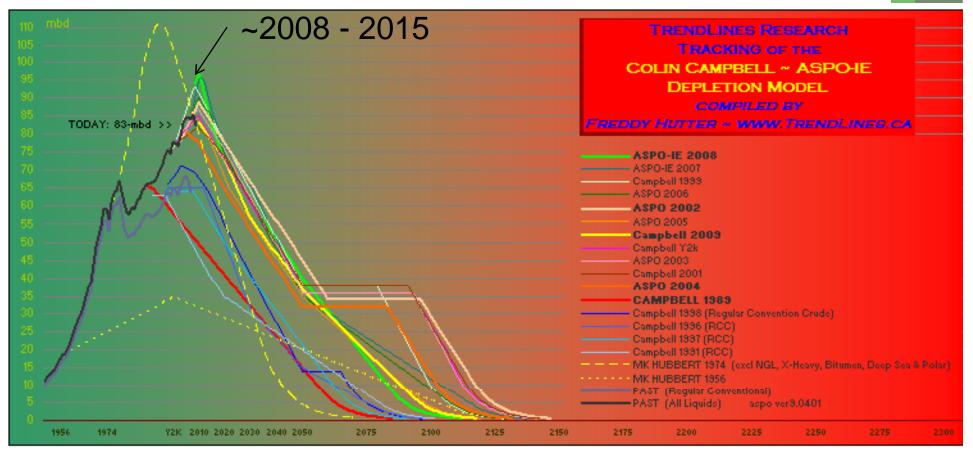
The two areas (Discoveries and Production) must ultimately be equal, since one cannot produce more oil than has been discovered.

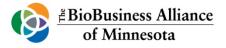


SOURCES: Discoveries Curve adapted from USGS/Masters, 1994. Production Curve extrapolated by author to match Discoveries volume (area under Discoveries Curve).










What Do We Believe?

"A series of great opportunities disguised as insoluble problems"


John Gardner: Founder of Common Cause





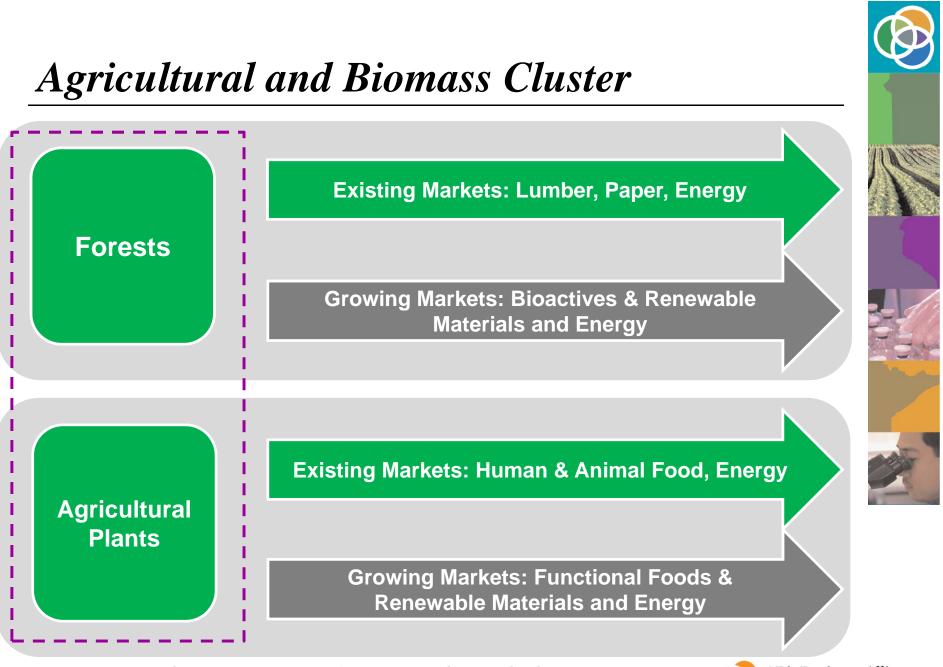
What Do We Believe?

"The green economy is poised to be the mother of all markets, the economic investment opportunity of a lifetime, because it has become so fundamental"



Lois Quam



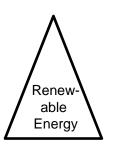


Enriching Minnesota's Future through the Biosciences



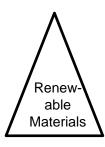
MN's Opportunities: Biomass Cluster

- Plant engineering: carbon source
- Participation in all other industries



Food

- Sustainable biomass management
- Combustible biomass industry



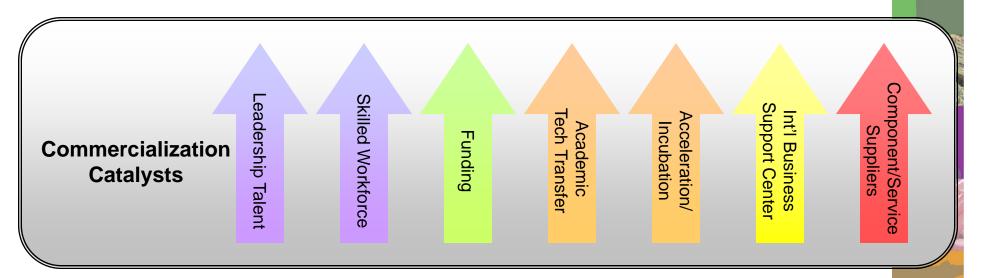
Engineering and end product production

Enriching Minnesota's Bioscience Future 🚯






Projects: Commercialization Catalysts



- Funding Mechanisms: Seed through Syndication
- International Support Centers: Japan, Sweden, Ireland
- Acceleration/Incubation
- Leadership





Projects: Enabling Knowledge Clusters

Enabling Knowledge Clusters

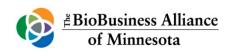
Catalysis & Synthesis (Biological & Chemical)

nnoTech & Bio-Materials Science & Clinical Capabilities

ing cal ties Biology Genomics, Proteomics & High Throughput Biology

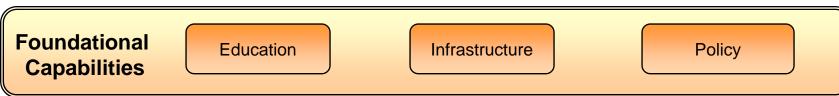
Imaging / Navigation

- Nanotechnology
- Bioinformatics
- Systems Biology
- Biomass

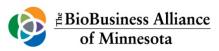




Projects: Foundational Capabilities



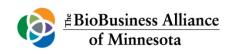
- Angel Tax Credits
- R & D Tax Credits
- Technology Spinouts
- Biosciences Education-Industry Partnership Council





• Projects


•Company Support



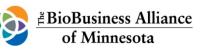


MN's Opportunities: Biomass Cluster





Enriching Minnesota's Bioscience Future (finesota of Minnesota





Sustainable Biomass Management

• MN's biomass value chain is evolving and becoming more complex, i.e. channels, use

• Diverse stakeholders with different ideas regarding strategic issues:

Sustainability and security of feedstocks
 Standards for logistics and infrastructure
 Scale and speed of production
 Development capital
 Transition costs versus value
 Regulatory and legislative harmony


Enriching Minnesota's Bioscience Future



System Dynamics Modeling Process

Minnesota Biomass Sustainability Value Chain Analysis To use a model, you need a process:

- 1. Discussion to capture the diversity of opinions
- 2. Debate the issues until the team reaches agreement on a possible scenario (this becomes the "base case")
- 3. Input the data and run the scenario
- 4. Analyze outcomes to understand the behavior





Why Do We Think it is Important to Do This Kind of Modeling to Support Scenario Planning?

• All planning is based on models – mental or simulated

• Planning in the business and policy worlds relies heavily on the use of mental models

- Mental models are difficult to surface, share and test for completeness and accuracy
- Goal: integration of various mental models into one shared model

• Overall – it is a cost-effective way of reducing errors and increasing the odds of being successful

Real World Information 1. Problem Articulation Feedback (Boundary Selection) Organization Decisions 5. Implementation 2. Dynamic of Results Hypothesis 3. Model Model Testing Formulation & Validation Strategy Mental Structure,

Models of

Real World

Enriching Minnesota's Future through the Biosciences

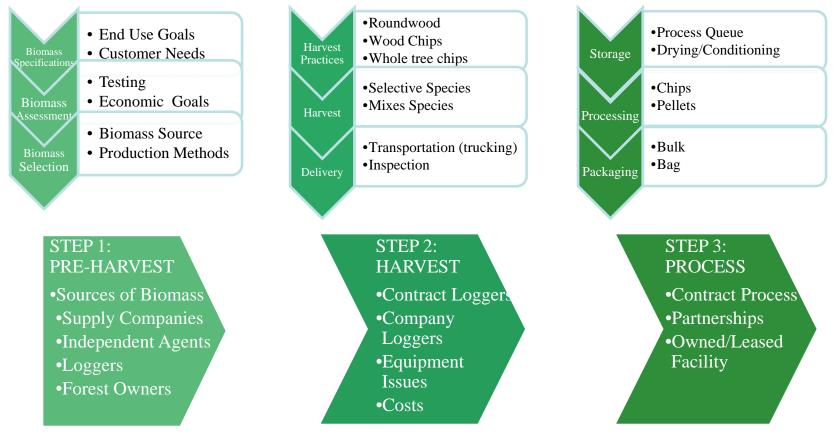
Decision

Rules





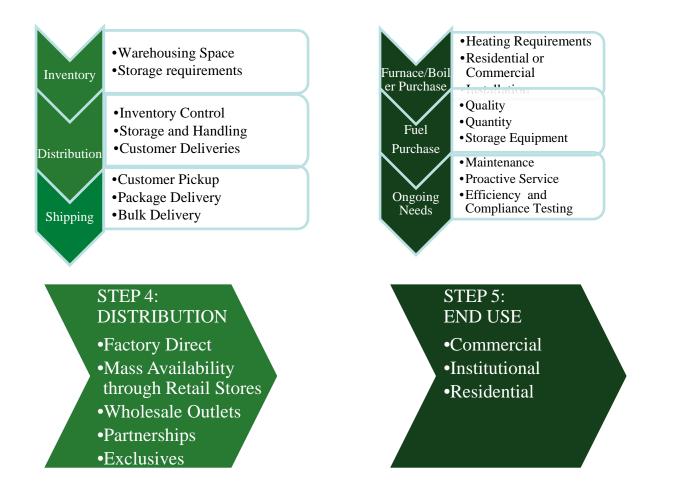
Ex: Solid Fuel Biomass Value Chain



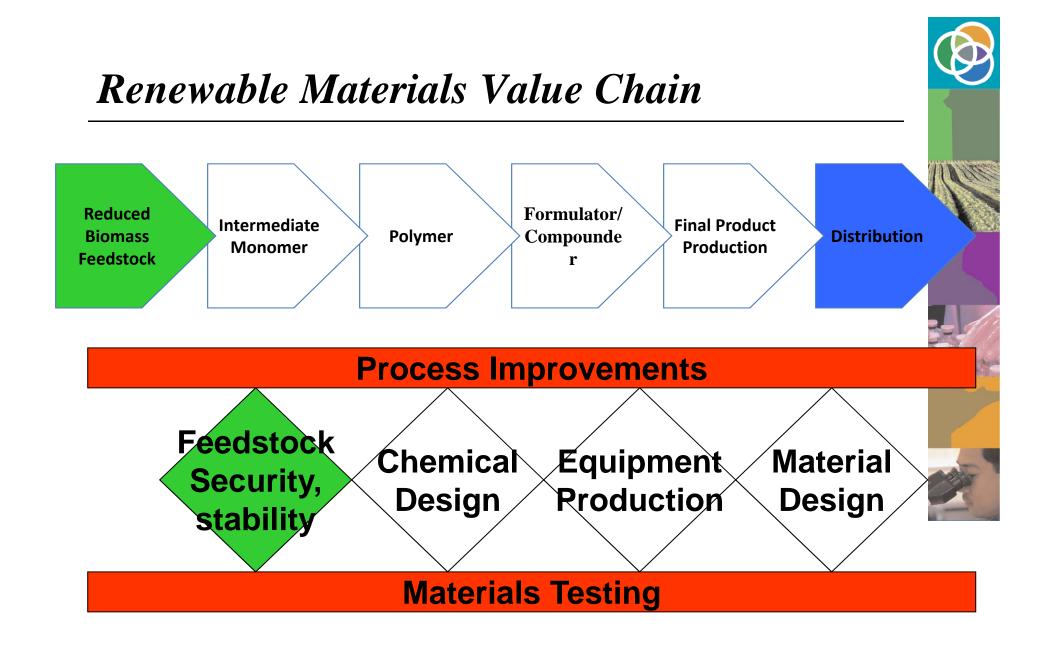




Solid Fuel Biomass Value Chain (cont'd.)

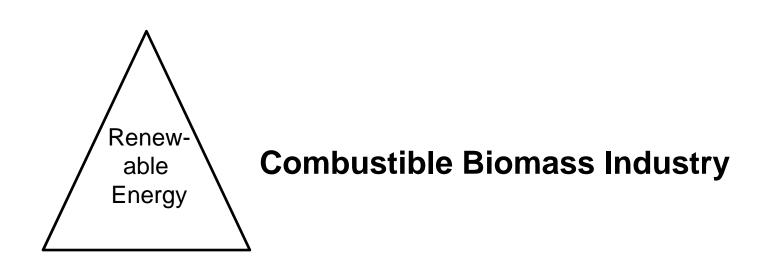







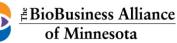


MN's Opportunities: Biomass Cluster





Enriching Minnesota's Bioscience Future (finnesota of Minnesota



District Energy St. Paul

- Serving Saint Paul customers since 1983
- Minnesota's leading biomass, renewable system
- North America's largest hot water district energy system
- International model for integration of biomass fuel, combined heat and power and a district energy system





Minnesota Energy & GHG Goals

Energy Goals

- Reduce per capita use of fossil fuel as an energy input by 1.5 percent per year through 2017 through increased reliance on energy efficiency and renewable energy alternatives
- Obtain 25 percent of the total energy used in the state from renewable energy resources by the year 2025

GHG Goals

- 2015: Greenhouse Gas reduced by 15%
- 2025: Greenhouse Gas reduced by 30%
- 2050: Greenhouse Gas Reduced by 80%



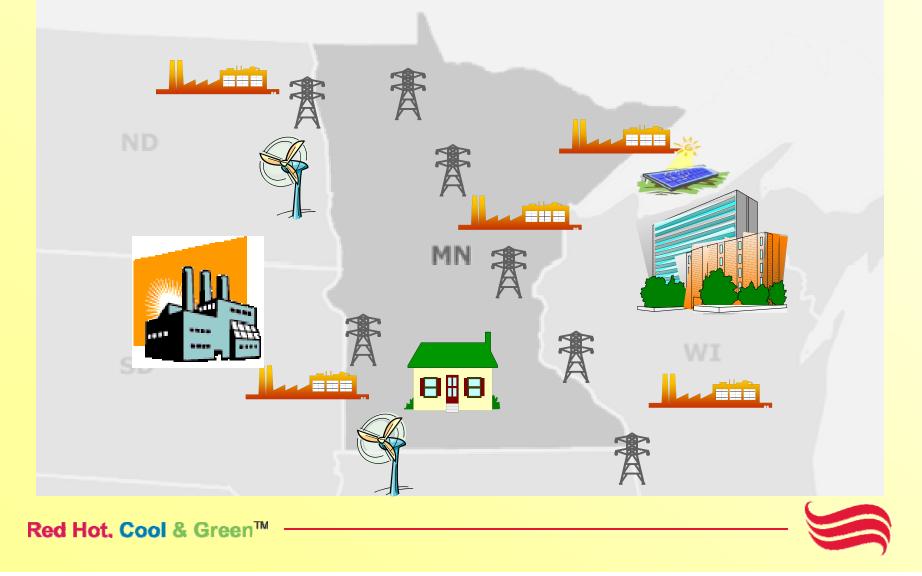
Red Hot. Cool & Green™

Gap Assessment

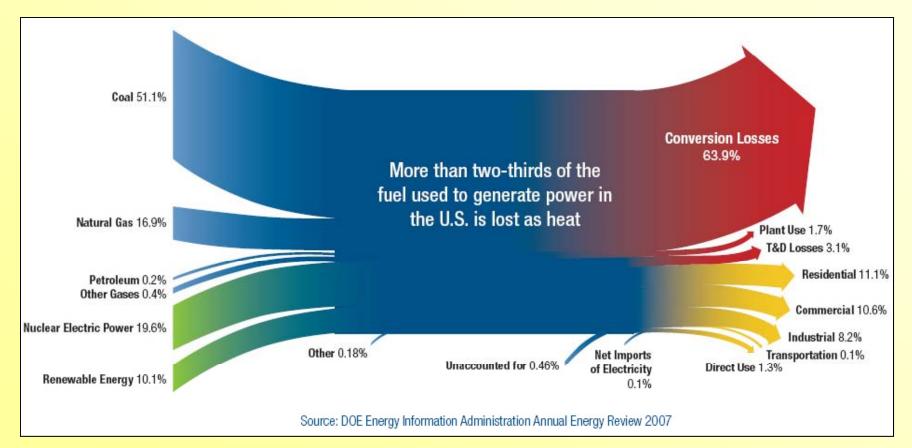
- Achieving long term efficiency, renewable and GHG reduction goals requires transformation of the energy system
- Current efforts are mostly focused on segments of the system
- Emphasis remains on electricity and transportation, with minimal thermal planning



Good Efforts... But Mostly In Isolation



Isolated Systems Suffer From Inefficiencies

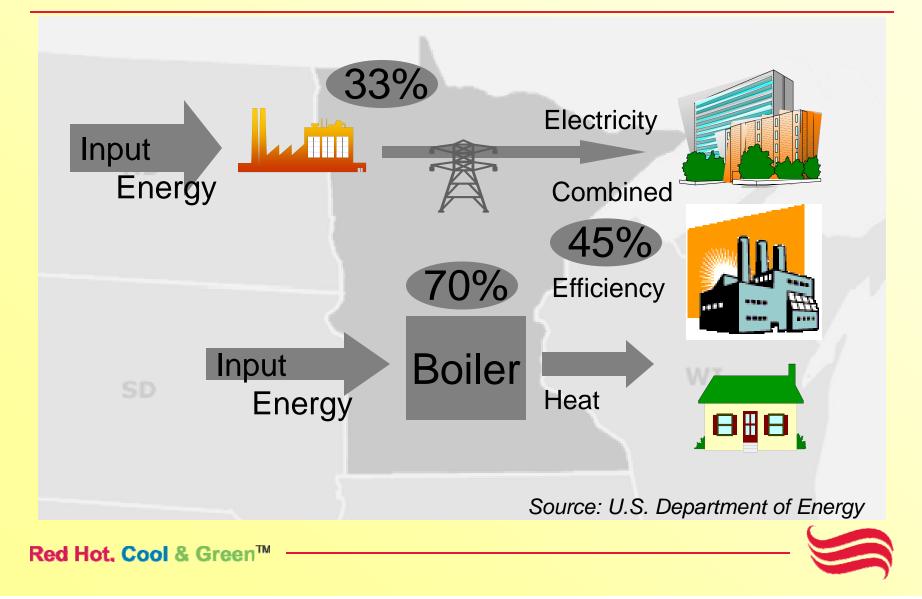


The energy lost in the United States from wasted heat in the utility sector is greater than the total energy use of Japan. U.S Dept of Energy

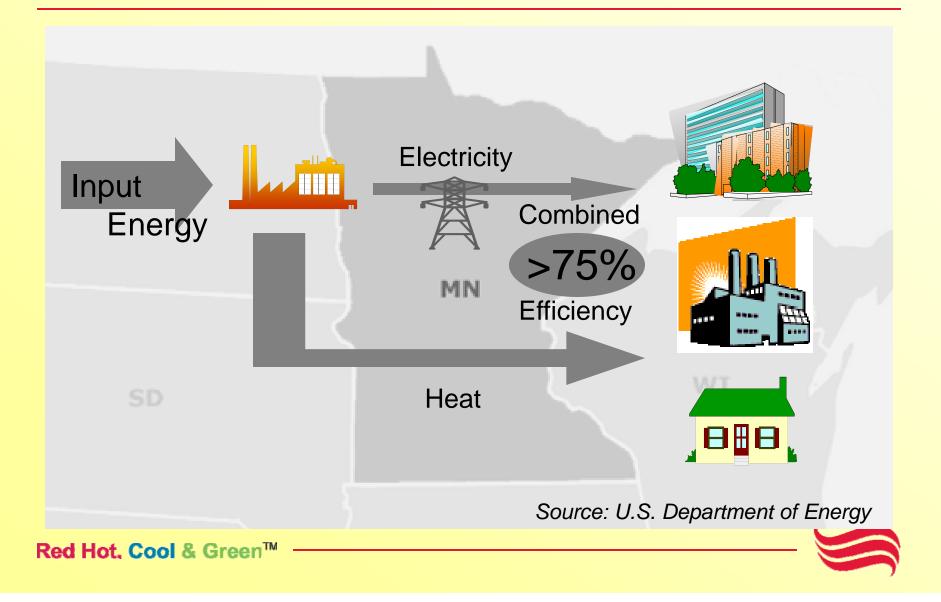
Red Hot. Cool & Green™



Today's System Inefficiencies



Combined Heat & Power Solutions



Benefits of Integrated Solutions

- Combined Heat & Power Generation
 - Efficiently meet electric and thermal demands
 - Fuel flexible
 - Proven and available technology
 - Increased energy security
- Achieve GHG Goals
 - Earlier results
 - Economically competitive

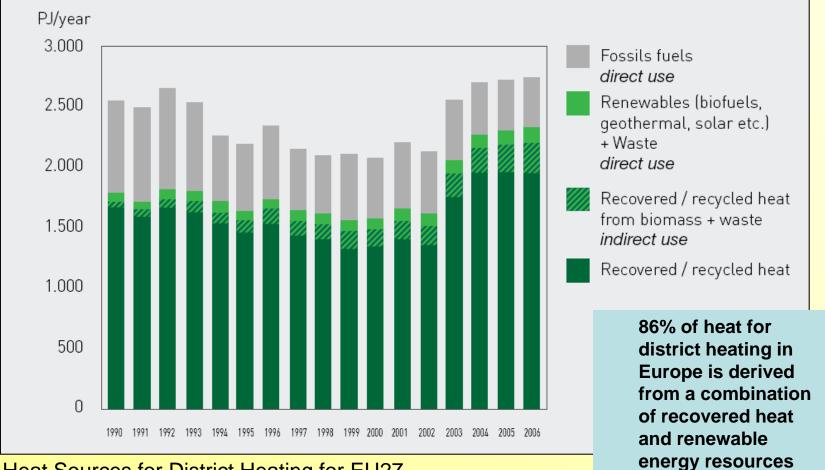


Benefits of Integrated Solutions

- Achievement of Renewable Goals
 - Increased market penetration
 - More flexibility
- Biomass Opportunity
 - New industry for collecting and processing wood
 - Money funneled into local economies
 - Create and sustain good paying jobs
 - Careful planning, sustainable results



Integrated Solutions: European Union

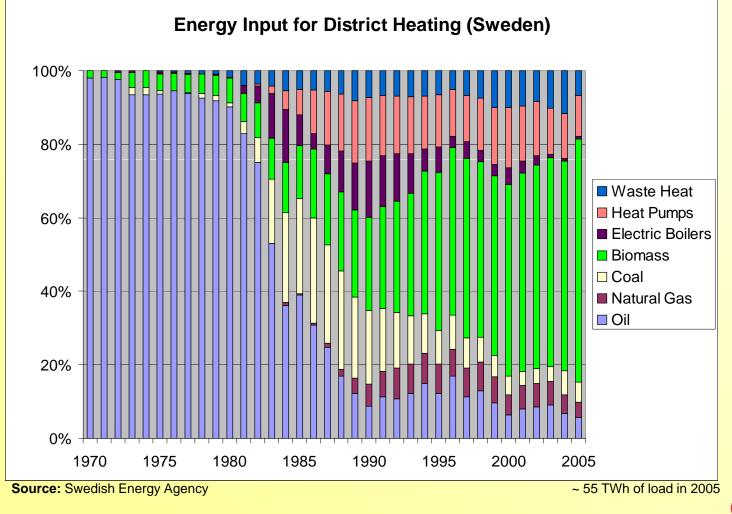


Heat Sources for District Heating for EU27

5

Red Hot. Cool & Green™

Integrated Solutions: Sweden







Integrated Solutions: Minnesota's Potential







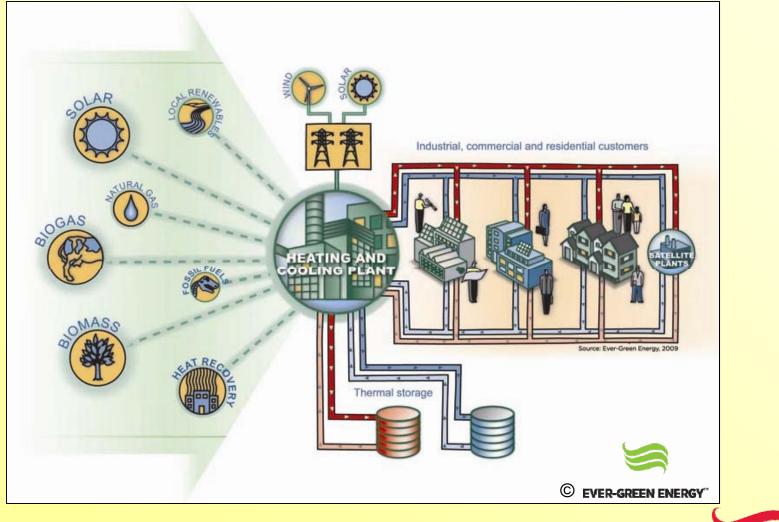







Red Hot, Cool & Green[™] -

Integrated Energy Solutions




Red Hot, Cool & Green[™]

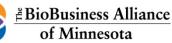




MN's Opportunities: Biomass Cluster







Transforming the Chemicals Industry with Novel Renewable Materials



Brian Tockman Business Development Manager 763.795.7247 brian_tockman@segetis.com



Who is Segetis?

- Technology
 enabled Green Chemistry company meeting industry's need for innovative materials that deliver new functionality with equal or better economics
 - Founded in late 2006 by Sergey Selifonov (Inventor of Segetis technology) and Olga Selifonova in Minnesota, USA and funded by Khosla Ventures in January 2007
- Segetis is delivering new to the world molecules that are cost effective chemical building blocks that harness the power and reliability of renewable feedstocks



- Construction
- Automotive
- Packaging
- Consumer durables
- Footwear





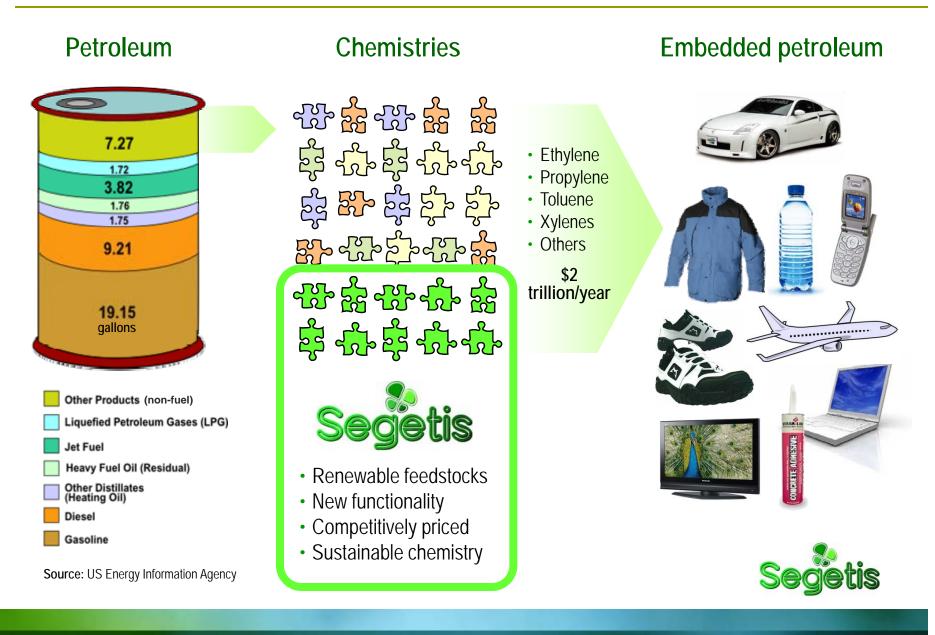


Segetis and Minnesota

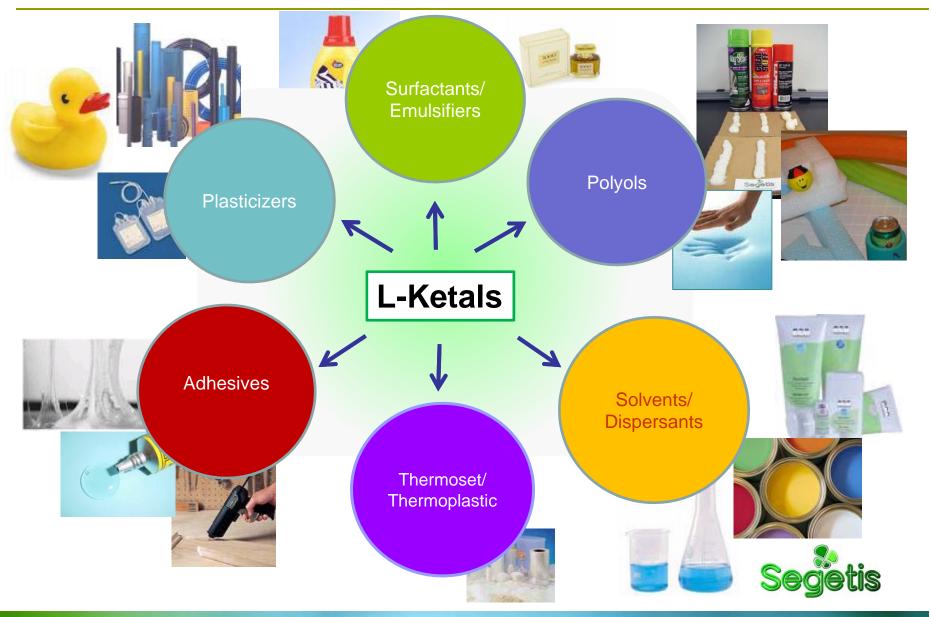
- All operations currently based in Minnesota
- 30+ employees, several contractors and consultants
 - 10 employees relocated from outside of Minnesota
- Initially located at UEL, now growing in Golden Valley
- Semi-works plant at main office
 - Proved ability to scale up, provides capacity to supply initial customer test quantities and orders
 - Went online in February
- Emerging Biobased Products "cluster" in Twin Cities
 - Natureworks, Cargill BiOH, Segetis



The opportunity



L-ketals: platform and markets




Segetis growth



Semi-Works Plant

Multi-Kilo Lab

New Wet-Lab





2006

2007



2008



Segetis Business Needs

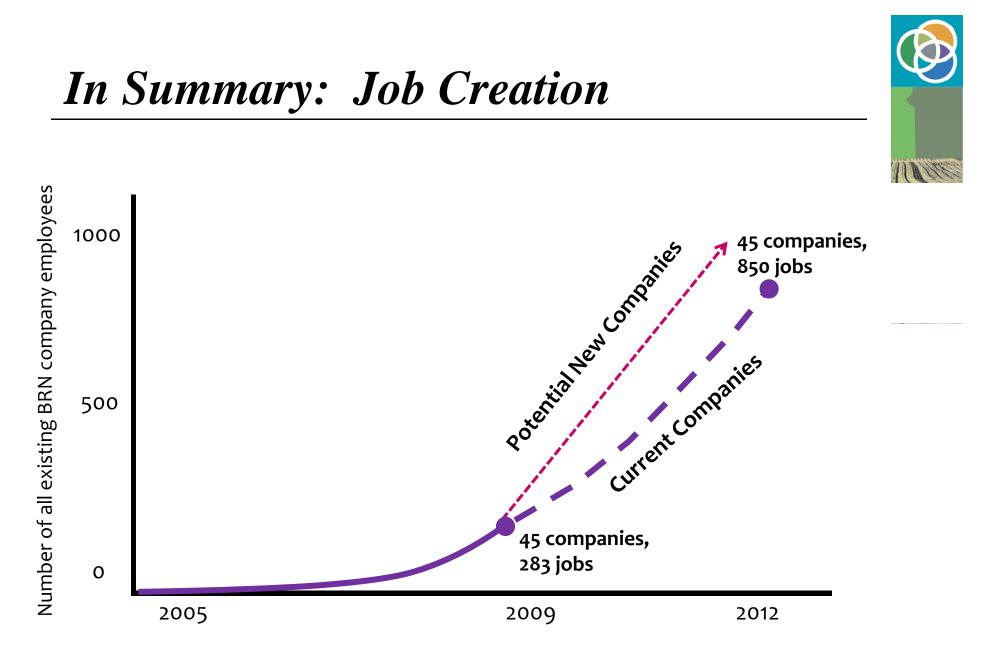
- Growth capital to achieve world scale production
- Reliable raw materials sourcing:
 - Preference for domestic supply
- Public policy support for bio-based products industry:
 - R&D Investment
 - Producer Tax Credit
 - Favorable economics for plant location
 - Loan Guarantees
 - Cap & Trade
- Talent acquisition




Segetis Value Propositions

- No compromise on cost or performance
- Unique platform technology with applications in multiple \$1B markets
- Clean, green products that address safety and toxicity concerns
- Strong IP with over 100 inventions covered & composition of matter
- Management team with >150 years industry experience
- Thermo chemical conversion enables speed to market unmatched by fermentation methods
- Capital-light business model that leverages existing assets
- 100 ton/yr semi-works plant is operational as of Feb '09



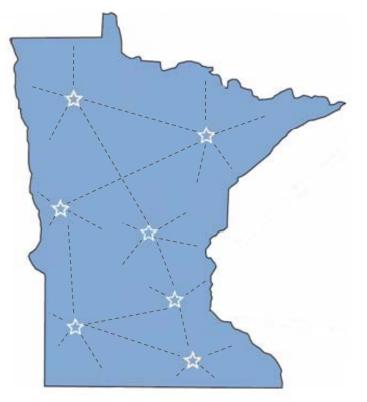


Statewide Industry Assessment-----Destination 2025-----BioBusiness Resource Network



Minnesota Life Science Community

Mission: Drive growth of a knowledge based economy



Critical Components:

- •CHAMPIONS with significant technical and industry knowledge
- Inventoried strengths and capabilities
- Academic support for work force, research, technology
- Acceleration capability (money, management, technical know-how)
- Appropriate policies
- A strategy and community that supports it







Thank You!

dwahlstrom@biobusinessalliance.org

gmast@biobusinessalliance.org

952.756.3847 www.biobusinessalliance.org